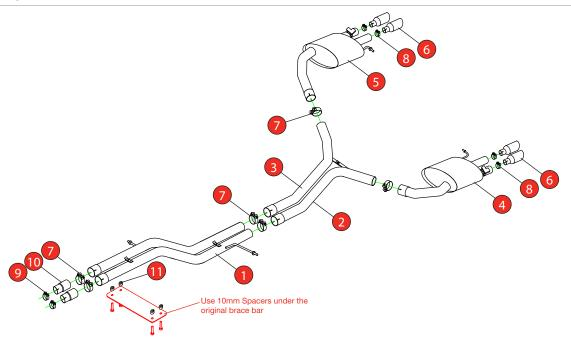






Car	Audi S4 B9 Quattro Avant, Sallon, Sedan	Part No.	SAUS088
Year	2017-Current	Fit Kits	345FK
Notes	Where not supplied use original fittings	Features	Pipe Diameter:- 63.5mm

Estimated Fitting Time: 90 Minutes



NO.	PART NO.	DESCRIPTION	QTY	
1	771AU	Non-resonated Centre Section	1	
2	772AU	L/H Rear Link Pipe	1	
3	773AU	R/H Rear Link Pipe	1	
4	774AU	L/H Rear Silencer	1	
5	775AU	R/H Rear Silencer	1	
6	Z023.10061	Ø100mm Polished Daytona Trim	4	
Fit Kit	Fit Kit			
7	Z016.10070	66mm H/D Clamp	6	
8	Z016.10064	63-68mm Clamp	4	
9	Z016.10001	59-63mm Clamp	2	
10	AD29	Adaptor (to fit to O.E system)	2	
11	Z026.20161	M10 x 10mm Alloy Spacer	4	
12	Z017.10049	M8 x 30mm Hex Head Bolt (see photo instructions on the following page)	1	
13	Z017.10062	M8 Nyloc Nut (see photo instructions on the following page)	1	
14	Z017.10825	M8 x 25mm Washer (see photo instructions on the following page)	2	

E-MARK	N/A	
DATE	18/12/19	
ISSUE	00	
AUTHORISED	M.Ydlibi	

NOTE: ENSURE SCORPION SYSTEM S CLEAR OF MOVING PARTS AND ALL ORIGINAL FUNCTIONS















FITTING INSTRUCTIONS

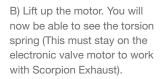


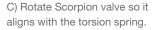
Car	Audi S4 B9 Quattro Avant, Sallon, Sedan	Part No.	SAUS088
Year	2017-Current	Fit Kits	345FK
Notes	Where not supplied use original fittings	Features	Pipe Diameter:- 63.5mm

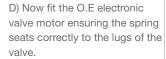




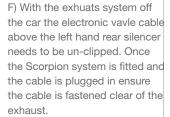












G) Once the Scorpion system is fitted uses items 12, 13 and 14 to secure the pipework together.

Once happy with fitment of Scorpion Exhaust, fully tighten up all clamps and fixing and plug in the electronic valve motors.



















